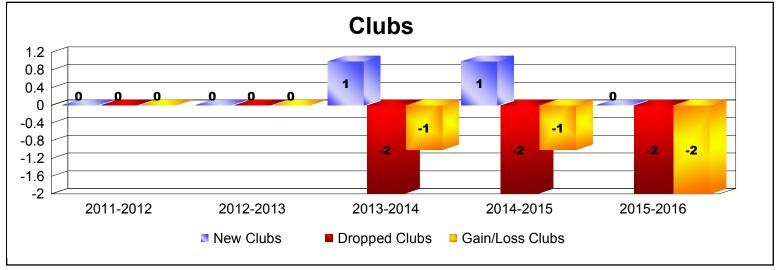
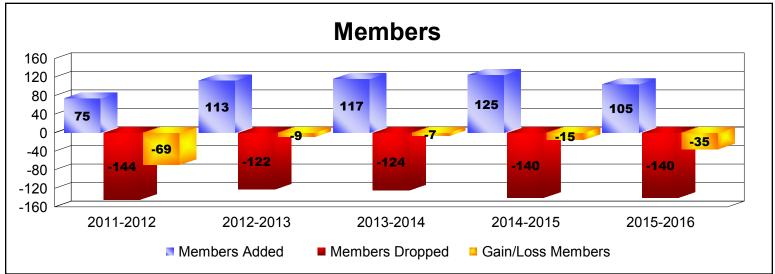
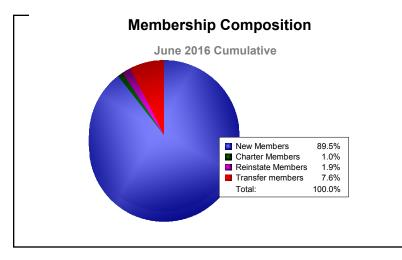
District 32 C

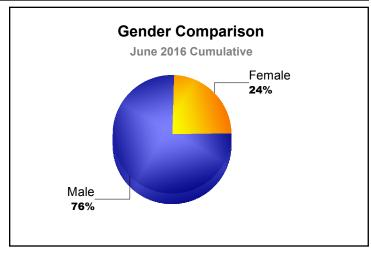
As of June 2016 Cumulative

Year	New Clubs	Dropped Clubs	Gain/ Loss Clubs	New Members	Charter Members	Reinstate Members	Transfer Members	Total Member Added	Total Members Dropped	Gain/ Loss Members
2011-2012	0	0	0	66	0	3	6	75	-144	-69
2012-2013	0	0	0	101	0	4	8	113	-122	-9
2013-2014	1	-2	-1	74	26	5	12	117	-124	-7
2014-2015	1	-2	-1	86	30	2	7	125	-140	-15
2015-2016	0	-2	-2	94	1	2	8	105	-140	-35
Average	0	-1	-1	84	11	3	8	107	-134	-27









MBR0065 Page 1 of 1 9/15/2016 10:46:18AM